Engineered Sound

[Description]

The ES905/C is a wide-range condenser microphone with a cardioid polar pattern. It is designed for quality sound reinforcement, professional recording, television and other demanding sound pickup applications. The rigid-pipe design with ball-in-socket base permits flexible positioning. An included snap-on foam windscreen effectively reduces noise from wind or ventilation air currents.

The cardioid polar pattern provides a 120° angle of acceptance. Additional interchangeable elements with hypercardioid (100°) and MicroLine® (90°) pickup patterns are available.

The microphone features a 9.5' (2.9 m) permanently-attached miniature cable. Its free end connects to the provided AT8536 power module via internal solderless screw terminals for simple cable-length adjustment in the field. It can be powered from any external IIV to 52V DC phantom power supply. A recessed switch in the power module permits choice of flat response or low-frequency roll-off to help control undesired ambient noise.

The microphone is enclosed in a sturdy metal housing with a low-reflectance black finish. Its isolation base plate is designed to be table-mounted (hardware included).

{ Installation and Operation }

Output is low impedance balanced. The output connector of the power module mates with XLRF-type cable connectors. The balanced signal appears across Pins 2 and 3, while the ground (shield) connection is Pin I. Output is phased so that positive acoustic pressure produces positive voltage at Pin 2, in accordance with industry convention.

The ES905/C is intended for mounting to a hard surface such as a table, desk, or podium using the isolation base plate. ATTENTION! Do not remove ball-in-socket assembly from the base plate. The microphone is supplied with three #8 x I" black oxide wood screws for mounting the microphone. The cable can exit out the back of the microphone or be routed through the bottom of the isolation base plate. To install the microphone with bottom-routed cable: Drill a 5/32" (4 mm) hole centered in the area where the microphone mount is to be positioned. Remove the power module from the cable (see instructions below), pass the cable extending from the microphone mount through this hole, mount the microphone into position using the screws provided, and finally, re-attach the power module.

The cable length may be shortened at the power module. To disassemble the power module, turn the *silver* screw *counter-clockwise* (left-handed thread) until it is down in the connector base and clear of the case. Use a screwdriver with ³/₃₂" (2.5 mm) blade. Then slide

the outer case up the cable to reveal the circuit board and screw terminals. Loosen the three terminal screws and remove the cable from the module. Next, slide the case off the cable, cut the cable to the desired length (allowing a few extra inches) and slide the case back onto the cable. Tie a single knot in the cable about two inches from the cut end. Following Figure 1, cut the cable off I" down from the top of the knot and carefully remove 1/2" of the outer jacket. Strip the mic cable wires and attach them to their respective terminals (Fig. 2). Make certain that the terminals are clamped on the conductors, not on the insulation, and that there are no loose strands of wire which might touch other terminals. Replace the case, being certain that the roll-off switch is accessible and the silver screw is aligned with its hole in the case. Finish by turning the screw clockwise until the case is firmly secured. Test the microphone for proper operation.

The provided foam windscreen simply snaps over the head of the microphone, effectively reducing noise from wind or ventilation air currents.

While a modern condenser microphone is not unduly sensitive to the environment, temperature extremes can be harmful. Avoid leaving the microphone in the open sun or in areas where temperatures exceed 110° F (43° C) for long periods of time. Extremely high humidity should also be avoided.



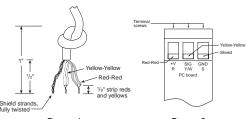


Figure 1 Figure 2



	ES905/C Sp	oecifications†]
Element	Fixed-charge back plate permanently polarized condenser	Output Connector (Power Module) Cable
Polar Pattern	Cardioid	Cable
Frequency Response	30-20,000 Hz	
Low-frequency Roll-off	80 Hz, I2 dB/octave	
Open Circuit Sensitivity	-40 dB (10.0 mV) re IV at I Pa*	
Impedance	250 ohms	
Maximum Input Sound Level	I38 dB SPL, I kHz at I% T.H.D.	
Dynamic Range (Typical)	109 dB, I kHz at Max SPL	Accessories Furnished
Signal-to-noise Ratio	65 dB, I kHz at I Pa*	
Switch	Flat response, low-roll-off (recessed)	

Switch	Flat response, low-roll-off
	(recessed)
Phantom Power	II-52V DC, 4 mA
Requirements	typical
Weight	
Microphone	10.0 oz (284 grams)

Power Module	
Dimensions	
Microphone	

Power Module 3.

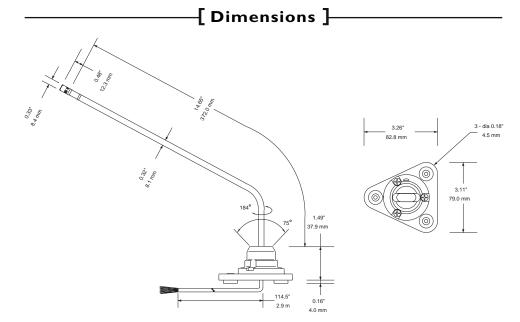
16.78" (426.2 mm) long, 0.33" (8.4 mm) head diameter

2.0 oz (56 grams)

3.86" (98.0 mm) long, 0.74" (18.9 mm) diameter

Output Connector	Integral 3-pin
(Power Module)	XLRM-type
Cable	9.5' (2.9 m) long
	(permanently
	attached to
	microphone), 0.13"
	(3.2 mm) diameter,
	low-noise shielded
	cable; free end
	attached to screw
	terminals in power
	module
Accessories Furnished	AT8536 power
	module; AT8109
	foam windscreen;
	three #8 \times 1" black
	oxide wood screws
	for microphone
	mount
Optional Interchangeable	ESE-H hypercardioid
Elements	(100°)
	ESE-ML MicroLine®
	(90°)
in the interest of standards developm	nent, A.T.U.S. offers full details

In the interest of standards development, A.T.U.S. offers full deta on its test methods to other industry professionals on request.



[Visit our Web site at www.audio-technica.com]

One-Year Limited Warranty

Audio-Technica microphones and accessories purchased in the U.S.A. are warranted for one year from date of purchase by Audio-Technica U.S., Inc. (A.T.U.S.) to be free of defects in materials and workmanship. In event of such defect, product will be repaired promptly without charge or, at our option, replaced with a new product of equal or superior value if delivered to A.T.U.S. or an Authorized Service Center, prepaid, together with the sales slip or other proof of purchase date. *Prior approval from A.T.U.S.* is *required for return*. This warranty excludes defects due to normal wear, abuse, shipping damage, or failure to use product in accordance with instructions. This warranty is void in the event of unauthorized repair or modification.

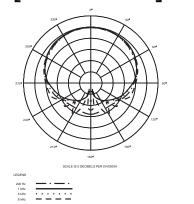
For return approval and shipping information, contact the Service Department, Audio-Technica U.S., Inc., 1221 Commerce Drive, Stow, Ohio 44224.

Except to the extent precluded by applicable state law, A.T.U.S. will have no liability for any consequential, incidental, or special damages; any warranty of merchantability or fitness for particular purpose expires when this warranty expires.


This warranty gives you specific legal rights, and you may have other rights which vary from state to state.

Outside the U.S.A., please contact your local dealer for warranty details.

-{ Polar Pattern }-



-[Frequency Response]-



Architects and Engineers Specifications

The microphone shall be a fixed-charge condenser with a frequency response of 30 Hz to 20,000 Hz and a cardioid polar pattern with uniform 120° angle of acceptance. It shall be capable of accepting optional interchangeable elements for additional polar patterns. It shall operate from an external 11V to 52V DC phantom power source. It shall be capable of handling sound input levels up to 138 dB with a dynamic range of 109 dB. Nominal open-circuit output voltage shall be 10.0 mV at 1 kHz, 1 Pascal. Output shall be low impedance balanced (250 ohms).

The microphone shall have a permanently-attached 9.5' (2.9 m) miniature low-noise cable, connected to an included in-line power module containing the microphone electronics. Screw terminal input connections in the power module shall permit shortening of the cable without soldering. The power module shall include a recessed switch for low-frequency roll-off and shall terminate in a 3-pin XLRM-type output connector.

The microphone shall be a small-diameter, ball-in-socket, rigid-pipe design with an isolation base plate for table mounting. A snap-on foam windscreen shall be provided. The microphone shall be 16.78" (426.2 mm) long with a head diameter of 0.33" (8.4 mm). The microphone weight shall be 10.0 oz (284 grams). Finish shall be low-reflectance black

The Audio-Technica ES905/C is specified.



Audio-Technica U.S., Inc.
1221 Commerce Drive, Stow, Ohio 44224

^{*} I Pascal = 10 dynes/cm2 = 10 microbars = 94 dB SPL

Typical, A-weighted, using Audio Precision System One.

Specifications are subject to change without notice.